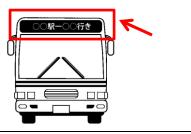
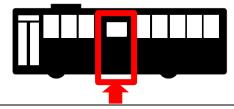
## How to take a bus

①At a bus stop: Line up.

2 Check the bus route and destination.



③When a bus comes: Go inside by the door in the middle.



Pay with an IC card like SUICA / PASMO.

Touch the IC card to the card reader by the door.

Pay in cash.

Get a numbered ticket from the box by the door.




①While the bus running, be seated or stand to hold a handrail or a strap.

②When your bus stop is announced, touch a button nearby to get off.

Pay

attention on the

bus,



③The bus fare is on the fare chart in front.(The fare is for one adult on cash)



- Ready to pay the exact amount of the numbered ticket according to the fare chart.
- ⑤Make sure a balance is enough of your IC card. In case of a shortage, pay on cash or use the card after charging the IC card.
- ⑥ You can get off the bus after it stops completely.



## Pay with an IC card like SUICA / PASMO.

Touch an IC card to the card reader.



## Pay in cash.

When you get off the bus

Put the exact bus fare with a numbered ticket



- \*The change won't come out automatically.
- Pay the fare after changing the bill.
- \* A 1,000 yen bill can be changed.